

TRENDS OF ANTIBIOTIC RESISTANCE IN BACTERIAL POPULATIONS DURING COLD STORAGE OF RAW MILK FROM CONVENTIONAL VERSUS ORGANIC FARMING SYSTEMS

Patricia Munsch-Alatossava

Dept. Food and Environmental Sciences University of Helsinki

Міккеці, 28th of October 2014



WHAT IS RAW MILK?



Milk that has not been

subjected to any heat treatment

ORGANIC COMPARED TO CONVENTIONAL FARMING SYSTEMS (EU ORGANIC REGULATIONS)

Animals should have more living space, regular outdoor access, be fed mostly on forage (until 2008: up to 5% from conventional sources was allowed); prophylactic use of antibiotics is prohibited; antibiotics may be used for disease treatments (then the withdrawal time is prolonged)



RAW MILK PRODUCTION IN FINLAND

Conventional farming *10450 dairy farms in 2011

(TIKE & Evira)

Organic farming

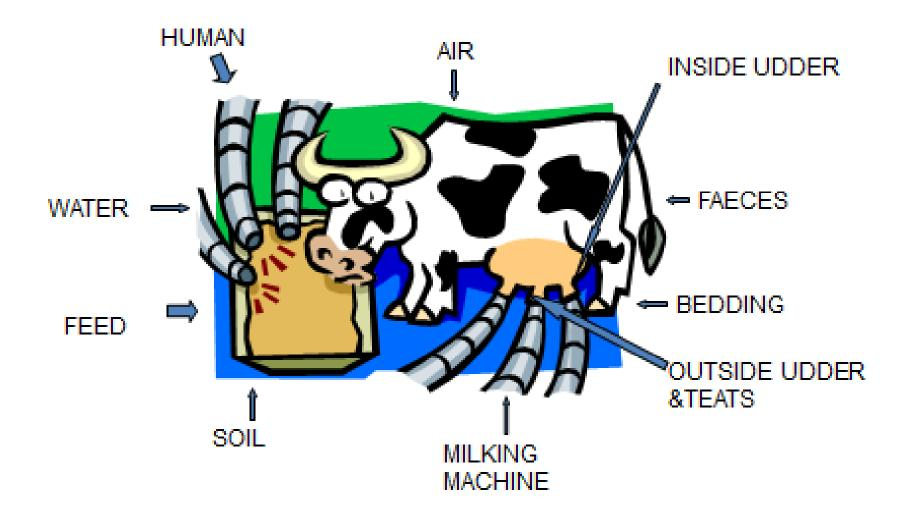
*147 dairy farms in 2011*1,4% total raw milk production (Evira)

RAW MILK QUALITY: Statistics from 2013 (Maitohygenialiitto ry/tilastot)

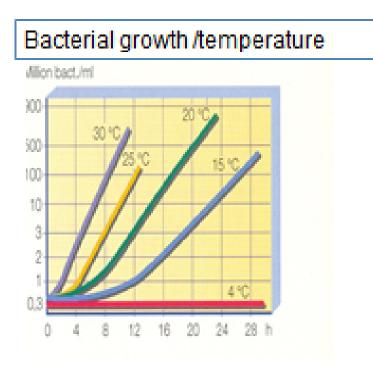
Farming system	Total bacterial counts*	Total somatic cells				
Conventional dairy farms	~5300 cfu/ml	~132.000 cells/ml				
Organic dairy farms	~5700 cfu/ml	~146.000 cells/m				
*only 0.05% exceeded the limit of 10.000 cfu/ml (5.0 log-units)						

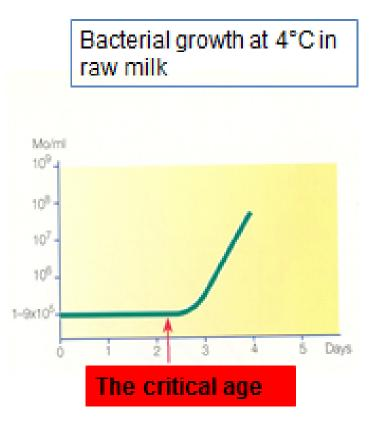
SUMMARY: The microbiological quality of raw milk is excellent in Finland

Sources of microbial milk contamination at the dairy farm (modified from Frank & Hassan, 2002)




Influence of the temperature on bacterial development in raw milk





(Source: Dairy processing handbook, 2003)



*growth at 5-7°C

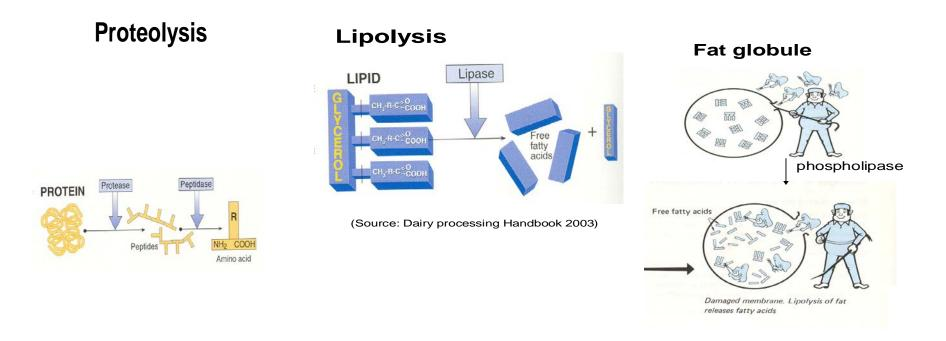
*account for less than 10% of the initial raw milk microflora *comprise numerous genera: Gram-(+): *Bacillus cereus, Clostridium, Staphylococcus...;* Gram-(–): *Pseudomonas spp, Aeromonas, Serratia, Acinetobacter, Alcaligenes.....*

*Some are pathogenic: *Listeria monocytogenes, Bacillus cereus*

*Psychrotrophs are easily destroyed by low pasteurisation (71.7°C/15 s), but they can cause postpasteurisation contaminations, too.

PSYCHROTROPHS SPOILING RAW MILK

Production of extracellular enzymes that are heat-stable



Presence of psychrotrophs impacts on the quality of milks and other dairy products:

*milks : gelation of UHT milk, bitter flavours

*cheese production: lower yield, flavour defects (rancidity and soapy) *butter: rancid and putrid flavours etc... 7

MICROBIAL QUALITY OF RAW MIK

*EC directive: Bacterial levels below 10⁵ cfu/ml





(From the website of BactoScan Tm "Beating bacteria in milk")

Analyses of 13 raw milk samples (Farm, Lorry, Silo): Bacterial isolates were selected for their spoilage features



Results from the **phenotypic characterization** by API 20 NE and Biolog

*Predominance of *Pseudomonas* spp. spoiling raw milk
*The identity of many isolates remain doubtful or controversial (limitations of the phenotypic identification systems)
*Several isolates attributed to the genera: *Acinetobacter; Stenotrophomonas* and *Burkholderia* (former *Pseudomonas*): ...by either one or both identification systems (Mic Res 2006,161, 334).

For some isolates, the identity was confirmed by 16S rRNA gene sequencing.

9

WHAT ARE THESE GENERA?

*confusing taxonomic history

*RESISTANCE TO ANTIBIOTICS!!!!

" The complete genome of *Stenotrophomonas maltophilia*....reveals an organism heavily shielded by drug resistance determinants" (Genome Biology 2008)

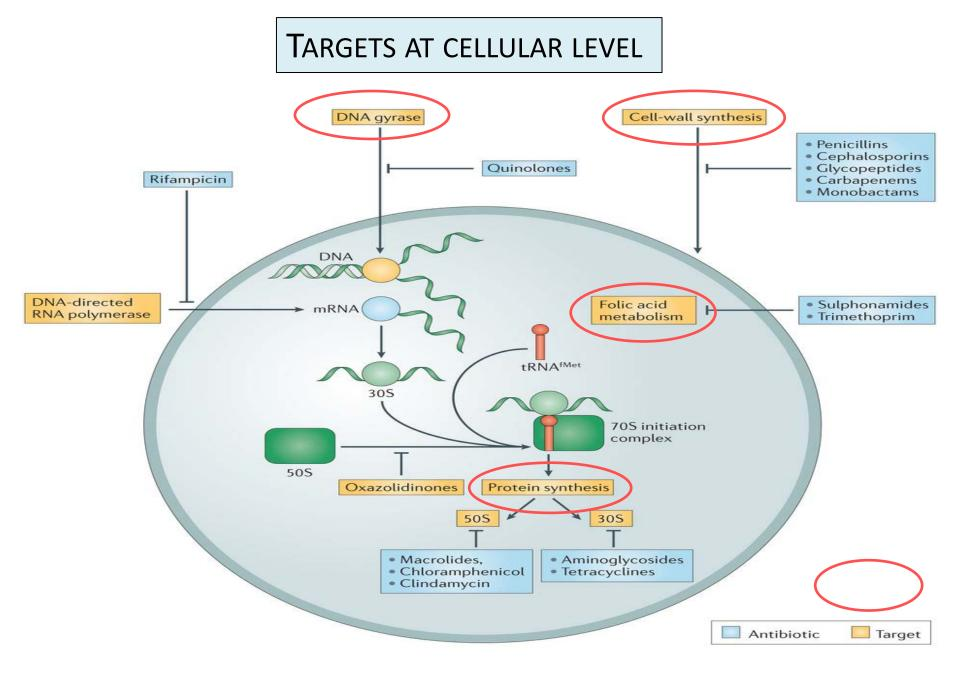
WHAT IS ANTIBIOTIC RESISTANCE (AR) ?

Is a form of drug resistance usually a fraction of the population of a bacterial species are able to survive after exposure to one or more antibiotics.



AR is a serious concern in contemporary medicine, is considered as a **major public health concern**

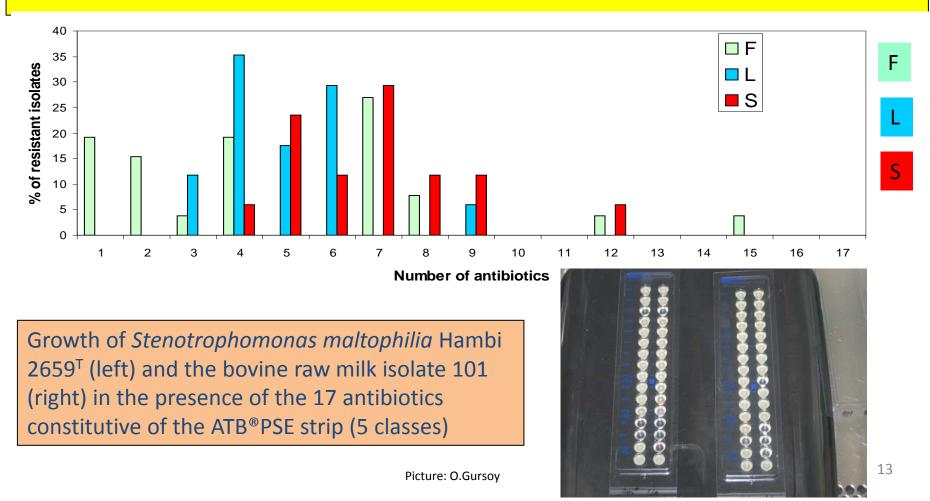
WHO: "30.4.14: this serious threat is no longer a prediction for the future, it is happening right now in every region of the world and has the potential to affect every one, of any age, in any country"



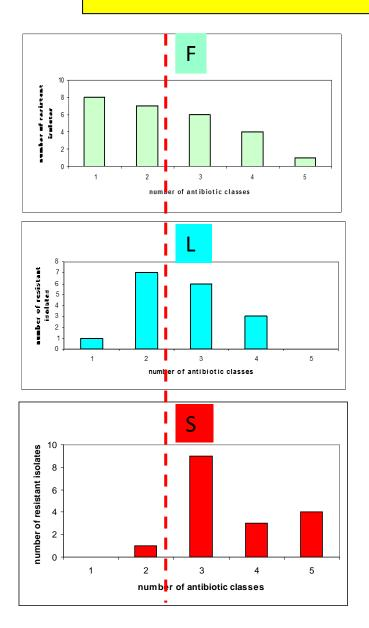
Nat Rev Drug Dis, 2013 12, 371-387.

ANTIBIOTIC RESISTANCE OF 60 RAW MILK ISOLATES (CONV. SYSTEMS)

Percent of isolates found resistant to a certain number of antibiotics (1 to 17) considering their origin (F, farms; L, lorries; S, silos)



Breadth of antibiotic resistance (raw milk samples)



- F: 42.3% (11/26)
- L: 52.9% (9/17)
- S: 94.1% (16/17)

Resistant to at least 3 classes of antibiotics

We observe an increase of this feature along the cold chain of raw milk storage and transportation (Mic. Res. 2007, Vol 162, p.115)

Is the low storage temperature of the raw milk promoting the spread of antibiotic resistance via the psychrotrophs?

Antibiotic resistance (AR) evaluated during cold storage of raw milk

18 raw milk samples (Conv)*:*6 stored at 4°C (Days 0 & 4)
*6 stored at 6°C (Days 0 & 4)
*6 stored at 4°C (Days 0, 2 & 4)

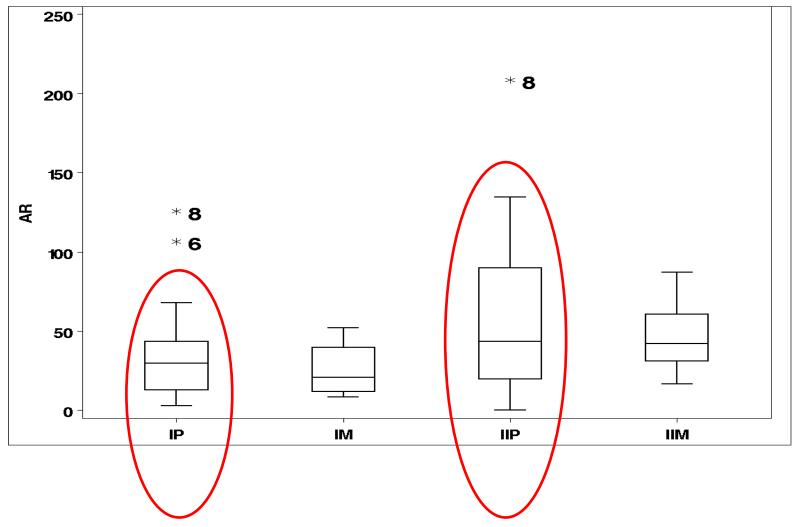
Four antibiotics: G = gentamycin, C = ceftazidim, L= levofloxacin (L), TSU= trimethoprim-sulfamethoxazole

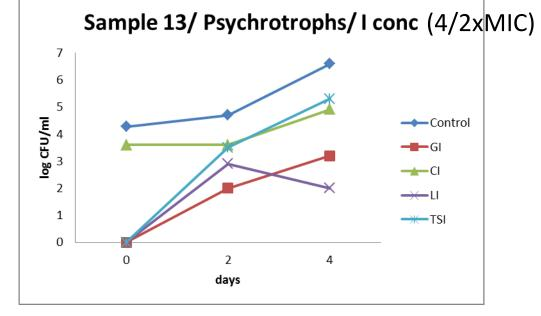
Concentrations in Mueller- Hinton agar corresponded to **MIC**s and to **4xMIC**s for G,C,L and **2xMIC** for TSU, defined for pseudomonads (EUCAST 2000)

*ENUMERATION OF MESOPHILES (30°C FOR 3 D) AND PSYCHROTROPHS (7°C FOR 10 D) *STATISTICS

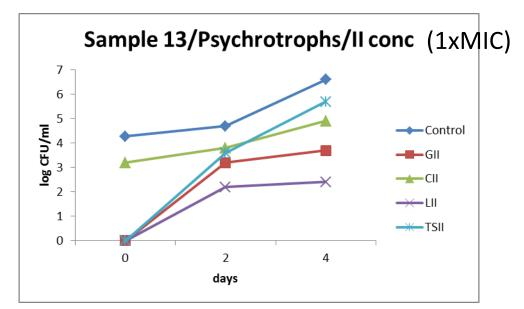
*INITIAL MICROBIOLOGICAL QUALITY OF THE RAW MILKS: EXCELLENT (E CLASS) AS 17 OF 18 SAMPLES HAD LESS THAN 5x10⁴ CFU/ML (4.7 LOG UNITS)

Distribution of the total initial AR percentages for Psychrotrophs (P) and Mesophiles (M)





AR trend of psychrotrophs in one raw milk sample



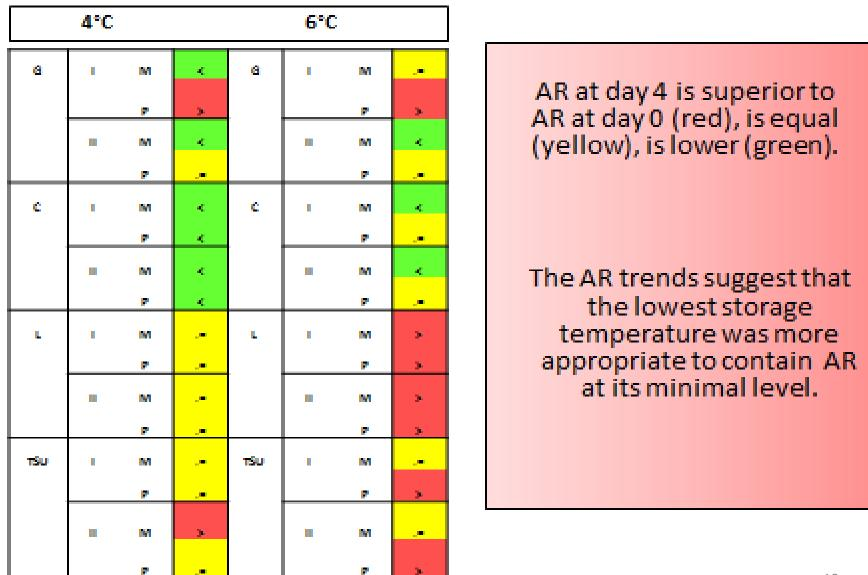
SUCCESSION OF PSYCHROTROPHIC COMMUNITIES Mean values of **Rapd** (d=0,2,4) and their corresponding range, for six raw milk samples (13-18, stored at 4°C) ***Rapd** is defined for a particular condition X, characterized by a combination of the factors: population type Mesophiles or Psychrotrophs, sampling days 0, 2 or 4, storage T, AB type, AB concentration

Mesophiles				Psychrotrophs		
Rapd	Rap0	Rap2	Rap4	Rap0	Rap2	Rap4
Mean	0.0788	0.2186	0.02402	0.1387	0.3336	0.0439
Range	0-1.1368	0-5.2363	0-0.5741	0-3.0000	0-9.0333	0-2.000

*AR calculated with Rapd values were always **HIGHER FOR PSYCHROTROPHS**

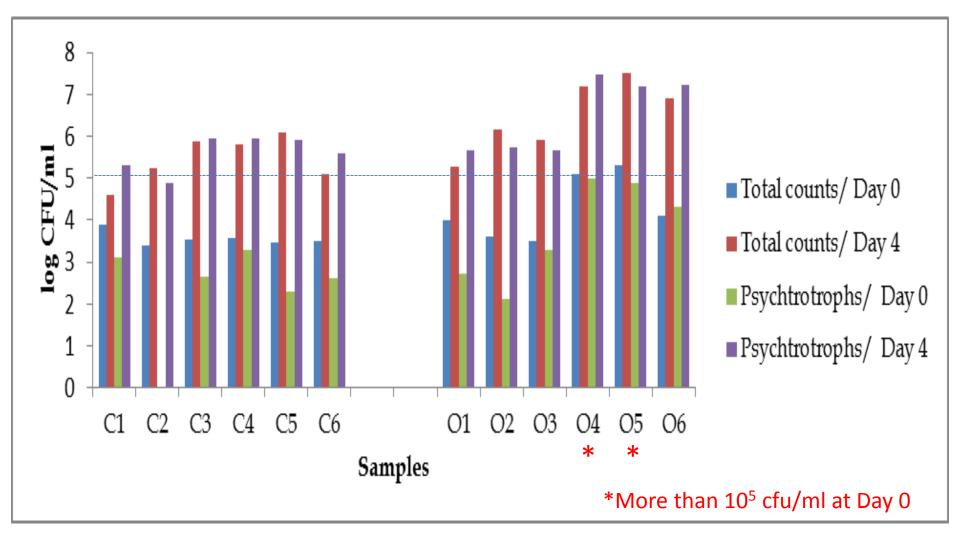
*Most importantly, all Rapd values were **HIGHEST AT DAY 2**, after 48h storage at 4°C (when total counts were between 4.4 and 5.5 log-units) (ISRN Microbiol, Vol 12, ID 918208)

AR trends evaluated, with the output Rapd, for mesophiles (M) and psychrotrophs (P) present in raw milks stored at 4 or 6 °C during 4 days

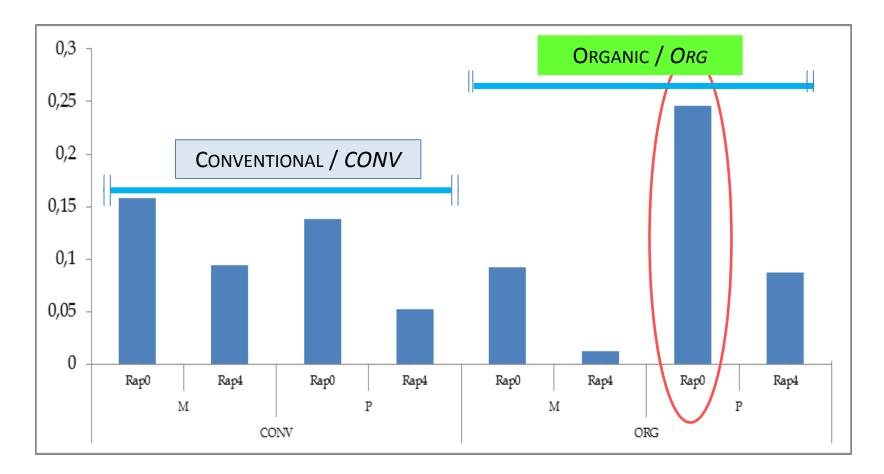


COMPARATIVE STUDY: ORGANIC / CONVENTIONAL FARMING

12 raw milk samples (C1-C6 & O1-O6) cold stored at 4°C for 4 days



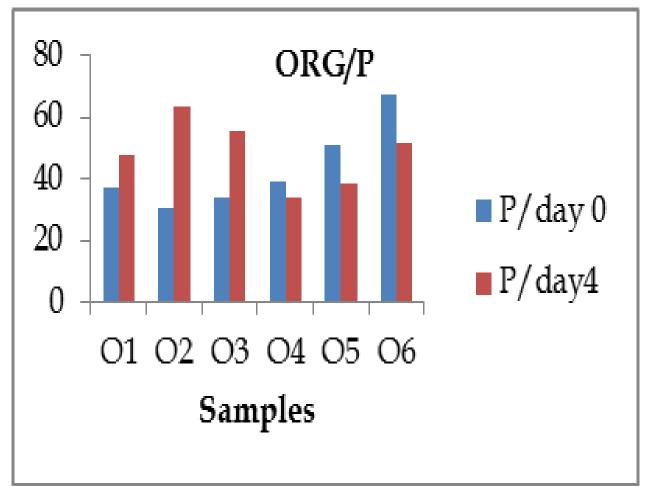
MEAN RAPD VALUES FROM CONV AND ORG RAW MILK SAMPLES



M = Mesophiles; P = Psychrotrophs

HETEROGENEITY AMONG THE ORGANIC RAW MILK SAMPLES

Ranking of the organic raw milk samples depending on their AR load



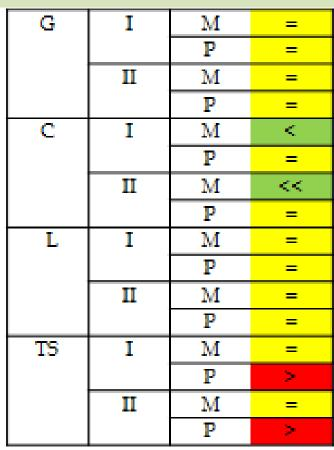
COMPARISON OF CONVENTIONAL AND ORGANIC RAW MILK SAMPLES

The symbols =, <, and > are meaning ...RAPd4 equalled, or was significantly below or superior to Rapd 0, respectively.

(In Antibiotic Resistant Bacteria: A continuous Challenge in the New Millenium, Intech 2012, 105-124)

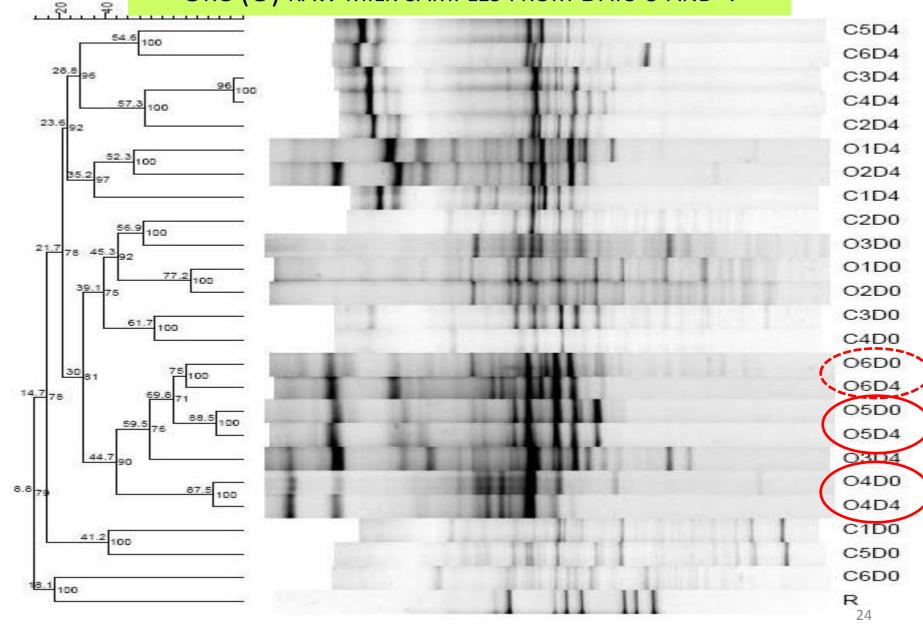
CONVENTIONAL

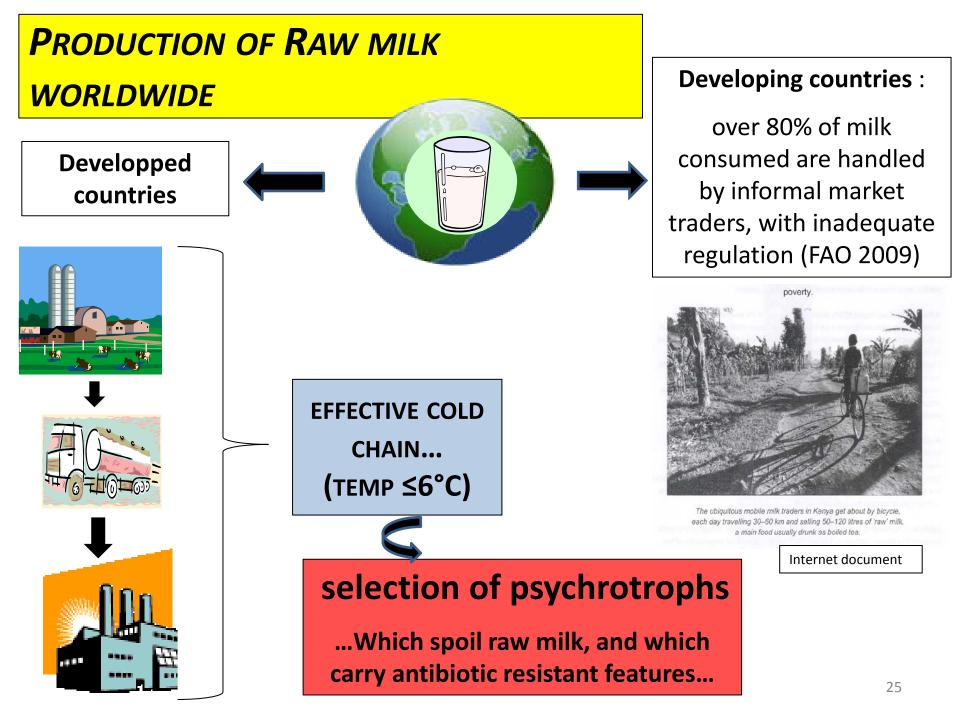
ORGANIC

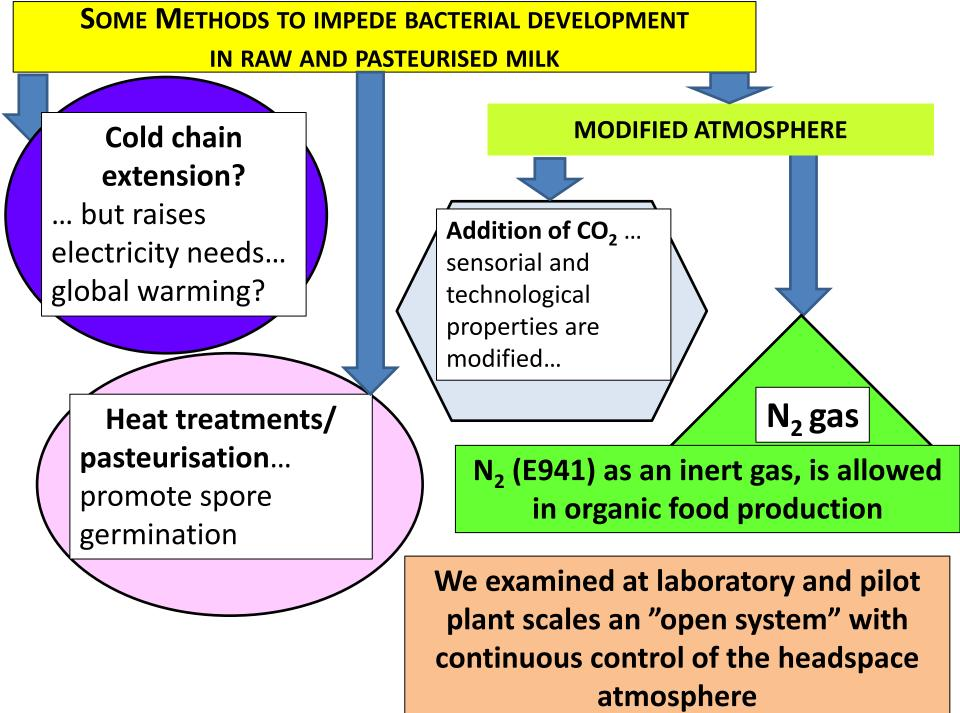


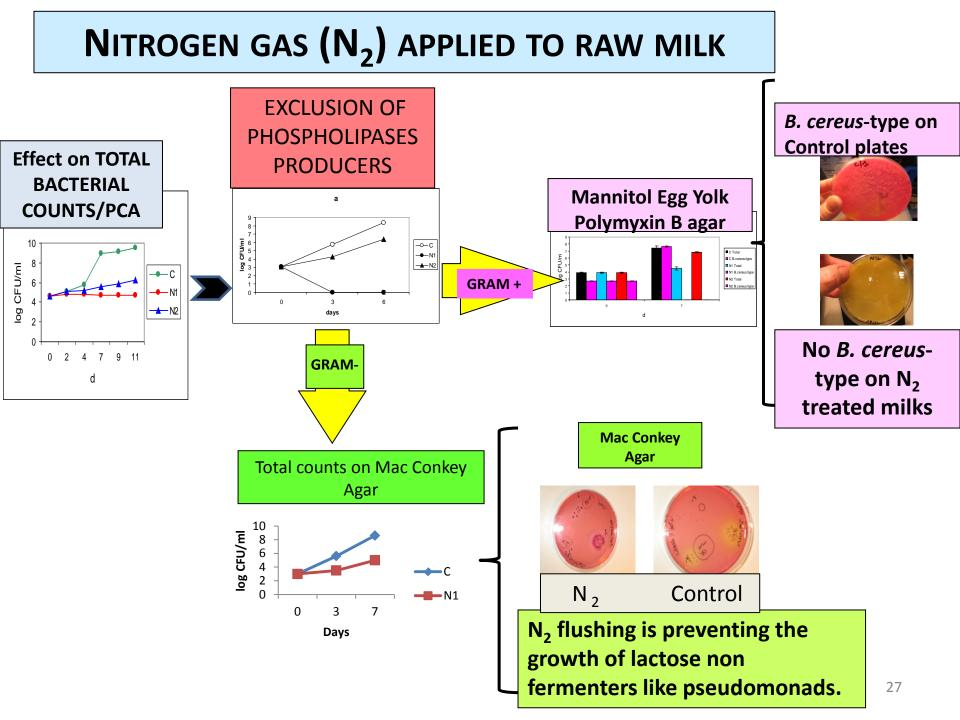
G	I	М	>			
		Р	>>			
	Π	М	=			
		Р	=			
С	I	М	<<			
		Р	=			
	п	М	<<			
		Р	=			
L	I	М	>>			
	25	Р	>			
	п	М	=			
		Р	>>			
TS	I	М	>>			
			>>			
	п	М	=			
		Р	>>			

DENDROGRAM OF DGGE PROFILES FROM CONV (C) AND ORG (O) RAW MILK SAMPLES FROM DAYS 0 AND 4

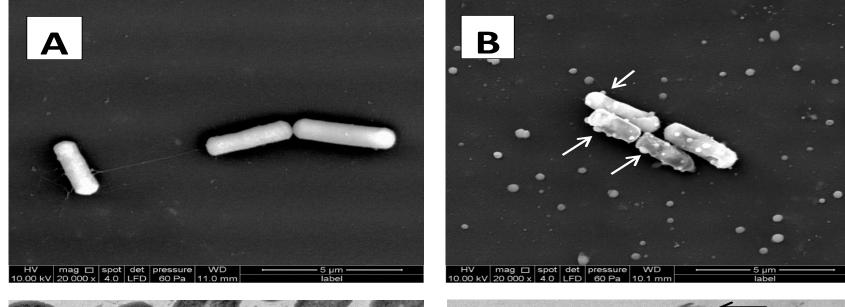


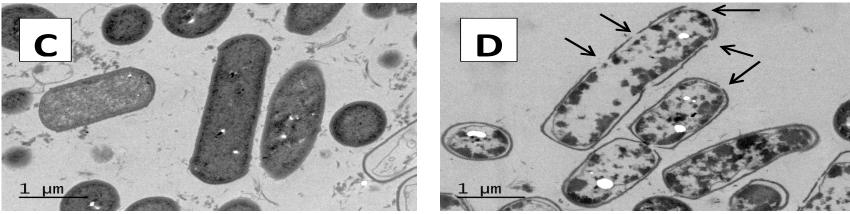






FIRST EVIDENCE OF A BACTERICIDAL EFFECT OF N_2 GAS FLUSHING





(Munsch-Alatossava and Alatossava, submitted)

Conclusions

*Cold storage impacts on AR evaluated from raw milk psychrotrophs

*AR level seems more determined by the "age of the milk" than by the origin of the milk samples (conventional or organic farming system)

Acknowledgments:

MASTER STUDENTS

Bhawani CHAMLAGAIN Vilma IKONEN (ROUVINEN)

COLLEAGUES

Jyri REKONEN (samples from conventional farming systems) Oguz GURSOY, University of Burdur (Turkey) Tapani ALATOSSAVA (University of Helsinki) Jean-Pierre GAUCHI, INRA CR de Jouy en Josas (France) And

Juvan Luomu Oy (samples from organic farming systems)

Thank you for your invitation and for your attention!!